

Research Article

An Enhanced RFID-Based Authentication Protocol using PUF for Vehicular Cloud Computing

Vikas Kumar,¹ Rahul Kumar,¹ Srinivas Jangirala,² Saru Kumari,³ Sachin Kumar,⁴ and Chien-Ming Chen,⁵

¹Department of Mathematics, SSV College Hapur, Hapur, Uttar Pradesh, India
 ²Jindal Global Business School, O. P. Jindal Global University, Sonipat, Haryana 131001, India
 ³Department of Mathematics, Ch. Charan Singh University, Meerut, U P, India
 ⁴Department of Computer Engineering, Ajay Kumar Garg Engineering College, Ghaziabad 201009, India
 ⁵College of Computer Science and Engineering, Shandong University of Science and Technology, Qingdao, Shandong, China

Correspondence should be addressed to Chien-Ming Chen; chienmingchen@ieee.org

Received 8 March 2022; Revised 2 May 2022; Accepted 19 May 2022; Published 30 July 2022

Academic Editor: Jie Cui

Copyright © 2022 Vikas Kumar et al. This is an open access article distributed under the Creative Commons Attribution License, which permits unrestricted use, distribution, and reproduction in any medium, provided the original work is properly cited.

RFID (radio frequency identification) is an Internet of Things (IoT) enabling technology. All physical devices can be connected to the Internet of Things thanks to RFID. When RFID is extensively utilized and fast increasing, security and privacy concerns are unavoidable. Interception, manipulation, and replay of the wireless broadcast channel between the tag and the reader are all possible security threats. Unverified tags or readers provide untrustworthy messages. IoT requires a safe and consistent RFID authentication system. PUFs are also physical one-way functions made up of the unique nanoscopic structure of physical things and their reactivity to random occurrences. PUF includes an unclonable feature that takes advantage of physical characteristics to boost security and resistance to physical attacks. We analyze the security of the RSEAP2 authentication protocol that has been recently proposed by Safkhani et al., a hash-based protocol, and elliptic curve cryptosystem-based protocol. Our security analysis clearly shows important security pitfalls in RSEAP2 such as mutual authentication, session key agreement, and denial-of-service attack. In our proposed work, we improved their scheme and enhanced their version using physically unclonable function (PUF), which are used by the proposed protocol in tags. This research proposes a cloud-based RFID authentication technique that is both efficient and trustworthy. To decrease the RFID tag's overhead, the suggested authentication approach not only resists the aforementioned typical assaults and preserves the tag's privacy, but also incorporates the cloud server into the RFID system. According to simulation results, our approach is efficient. Moreover, according to our security study, our protocol can withstand a variety of attacks, including tracking, replay, and desynchronization assaults. Our scheme withstands all the 18 security features and further consumes the computation cost as 14.7088 ms which is comparable with the other schemes. Similarly, our scheme consumes the communication cost as 672 bits during the sending mode and 512 bits during the receiving mode. Overall, the performance of our proposed method is equivalent to that of related schemes and provides additional security features than existing protocols. Mutual authentication, session key generation, and ephemeral session security are all achieved. Using the real-orrandom concept, we formalize the security of the proposed protocol.

1. Introduction

Recognition technologies are deserving of our attention as they are both essential parts of the Internet of Things. Recognition of barcodes, optical characters, biometric identity, and magnetic card identification and contact IC card identification are all examples of traditional automated identification technologies. However, when employed in the IoT, they have a number of drawbacks. Bar codes, for example, can only hold a limited amount of data; optical character recognition is too expensive; biological recognition is flawed; and magnetic card and contact IC card identification need intimate touch, which is inflexible. Currently, some of these identification methods are unable to protect personal information [1]. In contrast, RFID is a noncontact automatic identification technology that does not need mechanical or visual contact between the system and the target, and security protections can help keep user information private. Because of these advantages, RFID has emerged as one of the most promising IoT technologies [2].

An RFID system consists of RFID tags, RFID readers, and a database server. Tag-affixed objects are uniquely identifiable, and their identifying information is saved. They communicate with the reader using radio waves. In a typical RFID system, the database server is a local back-end server.

When RFID devices generate a large number of data, back-end servers' performance is limited. Cloud computing overcomes this problem in the IoT context. As a result, the integration of the cloud platform with the RFID system is required [2, 3]. RFID systems' reliability and data processing capabilities have dramatically enhanced since the introduction of cloud computing. Almost all of the data acquired by RFID sensors are processed on the cloud, which can aid in the resolution of issues such as data loss and latency [4]. In the IoT, the most commonly used public cloud servers are only semi-trustworthy. Because of the properties described above, the RFID system is vulnerable to attack. As a result, IoT necessitates the use of a secure and reliable RFID authentication system.

Similarly, a number of protocols based on physically unclonable functions (PUFs) have been proposed [12-14]. PUFs are, in reality, physical one-way functions derived from the unique nanoscopic structure of physical things (e.g., integrated circuits, crystals, magnets, lenses, solar cells, or papers) and their reactivity to random occurrences. The quirks in the manufacturing process of the items are responsible for the innate uniqueness of the structure and reactivity. It enables for both the unique identification and authentication of an object. Furthermore, it is considered that copying an object's PUF (and hence the object itself) is impossible, which might be seen as a security-by-design feature that prevents impersonation and cloning attacks. As a result, PUFs are regarded as a trustworthy and well-known physical security method for developing IoT authentication protocols. Physical devices are protected by PUF-based protocols, which are resistant to physical attacks and provide multilayer protection. Furthermore, even if the device is stolen, the attacker will not be able to use the PUF. However, the majority of proposed VANET solutions are still subject to different security concerns such as replay attacks, impersonation attacks, forgery attacks, and non-repudiation attacks. As a result, it is critical to build a viable VANET solution to address the existing issues.

2. Literature and Related Works

Several RFID authentication schemes have used elliptic curve cryptography in recent years (ECC). Due to the difficulties of resolving the discrete logarithm problem (DLP), ECCs have demonstrated their efficiency in assuring security and privacy. The state-of-the-art of ECC-based RFID, mobile computing, and VCC authentication protocols are reviewed in this section and are shown in Table 1. Also, the details of PUF-based recent works are given in Table 2.

2.1. Problem Definition. Security protocols, such as authentication methods, are supposed to ensure the confidentiality, integrity, and availability (CIA triangle) of security. The parties to the protocols must be able to authenticate and synchronize with one another at any moment. Desynchronization attacks can break this condition by blocking protocol messages or forcing protocol parties to modify their shared secret values to different values, preventing the parties from authenticating each other and destroying service availability. Many protocols have been developed in the literature to satisfy CIA security standards; however, multiple instances of attacks [2, 10-14] against them show that they have failed to achieve the needed security. As a result, attempts to build a secure protocol are still continuing, and new attacks are emerging that provide designers fresh insight into how to (not) design a protocol. As a result of these assaults and security evaluations, the protocols have progressed.

2.2. Motivation and Contributions. In recent years, a number of key agreement and authentication techniques have been created. Most of these protocols have a greater calculation cost, making them unsuitable with devices with limited resources. We also noticed that the literature reviewed above did not take into account the physical factors of security for vehicle RFID communication systems in VCC situations. However, in the automotive RFID communication environment, the necessity of PUF receives a lot of attention in the literature.

A PUF-based protocol is capable of dealing with physical security risks. Even stealing the PUF from the on-board memory will not allow an attacker to obtain it. As a result, for VCC, we developed a PUF-enabled RFID-based authentication protocol. The following are some of the many contributions made by this research:

- To build an authentication protocol for VCC communication, the system and threat models are defined first.
- (2) We created a PUF-enabled RFID-based authentication mechanism using the hypothesized attack model.
- (3) To keep the proposed protocol's cost minimal, only fundamental cryptographic operations such as ECC, XOR, concatenation, and hash function are used. PUF is also used to protect against recognized physical security risks.
- (4) Our approach ensures that possible security threats are avoided, based on formal and informal security assessments.
- (5) The results of the performance study show that our protocol is superior to other similar protocols.

Scheme	Year	Cryptographic techniques	Advantages	Drawbacks/limitations
Jiang et al. [3]	2018	(i) Uses "one-way cryptographic hash function"	(i) Fits for vehicular cloud networking environment	(i) Fails to preserve "revocability"(ii) Prone to "replay attack"
Alamr et al. [5]	2018	(i) Based on "RFID"(ii) Applies "ECC cryptographic technique"(iii) Uses "to support IoT"	(i) Applicable in IoT environment	(i) Does not support "revocability and password/biometric update"(ii) Vulnerable to "data integrity and key compromise"
Dinarvand and Barati [6]	2019	(i) Based on "RFID technology" uses "one-way cryptographic hash function"(ii) Based on "ECC cryptographic technique"	(i) Does not fit for generic IoT networking environment	(i) Fails to preserve"impersonation and key compromise"(ii) No "formal security" analysis
Bagga et al. [1]	2018	 (i) Based on "three factors (user mobile device, user password, and personal biometrics" (ii) Applies "ECC cryptographic technique" (iii) Uses "fuzzy extractor for biometric verification" 	(i) Applicable in industrial IoT environment	(i) Does not support "revocability and password/biometric update"(ii) Vulnerable to "known session key attack"
Kumar et al. [7]	2020	 (i) Based on "three factors (smart card, user password, and biometrics)" uses "one-way cryptographic hash function" (ii) Based on "fuzzy extractor for biometric verification" 	(i) Fits for generic IoT networking environment	(i) Fails to preserve "revocability"(ii) No "formal security" analysis
Jiang et al. [4]	2018	 (i) Based on "three factors (user mobile device, user password, and personal biometrics" (ii) Applies "ECC cryptographic technique" (iii) Uses "fuzzy extractor for biometric verification" 	(i) Applicable in cloud environment	(i) Does not support "revocability and password/biometric update"(ii) Vulnerable to "known session key attack"
Hosseinzadeh et al. [8]	2020	(i) Based on "RFID systems" uses "one-way cryptographic hash function"	(i) Fits for IoT networking environment	(i) Fails to preserve "revocability"(ii) No "session key agreement"
Zhu [9]	2020	 (i) Based on "RFID systems and quadratic residue" uses "Gong-Needham-Yahalom (GNY) logic" (ii) Confined to "healthcare system" 	(i) Fits for healthcare environment	(i) Fails to preserve "revocability"(ii) Desynchronization issues
Gabsi et al. [10]	2021	(i) Based on "RFID systems" uses "arithmetic calculation of ECC"(ii) Based on "ECC cryptographic system"	(i) Fits for communicating reader to reader environment	(i) Does not have to freedom to connect with the cloud server(ii) Not suitable for cloud environment
Mishra et al. [11]	2018	 (i) Based on "three factors (user mobile device, user password, and personal biometrics" (ii) Applies "ECC cryptographic technique" (iii) Uses "fuzzy extractor for biometric verification" 	(i) Applicable in industrial IoT environment	 (i) Does not support "revocability and password/biometric update" (ii) Vulnerable to "known session key attack"
Safkhani et al. [2]	2021	(i) Based on "RFID and ECC cryptosystem" Uses "one-way cryptographic hash function"		 (i) Fails to establish "mutual authentication" (i) No proper "session key agreement" (ii) Could not resist "denial-of- service"

TABLE 1: Summary of cryptographic techniques applied and limitations of previous existing user authentication mechanisms.

2.3. Roadmap of Article. The rest of the article is structured as follows: The preliminaries are presented in Section 3. The RSEAP2 system is described in detail in Section 4. We give a security study of the RSEAP2 protocol as well as various efficient and strong attacks against it in Section 5. The improved protocol is presented in Section 6. In Section 7, we provide a verifiable security analysis of our approach. The

performance analysis is presented in Section 8. Section 9 concludes the article.

3. Definitions and Mathematical Preliminaries

The key size comparison between the public-key cryptosystems like ECC and RSA shows that the communication

Scheme	Year	Cryptographic techniques and environment	Advantages	Drawbacks/limitations
Xu et al. [15]	2021	Based on PUF is applicable for RFID healthcare systems	Fits for healthcare systems	Does not support "revocability." Vulnerable to "know session key attack"
Gope and Sikdar [16]	2019	Based on smart grid communication systems. The lightweight cryptographic primitives such as physically unclonable functions and one-way hash function is utilized	A novel privacy-aware authenticated key agreement scheme which can not only ensure secure communication between smart meters and the service providers, but also the physical security of smart meters	(i) Does not support "revocability and password/biometric update"(ii) Vulnerable to "known session key attack"
Cao et al. [17]	2021	 (i) Based on "three factors (user mobile device, user password, and personal biometrics" (ii) Applies "ECC cryptographic technique" (iii) Uses "fuzzy extractor for biometric verification" 	(i) Applicable in smart grid environment and data collection scheme	(i) Does not support "revocability and password/biometric update"(ii) Vulnerable to "mutual authentication attack" and "known session key attack"
Zhang et al. [18]	2020	Key distribution in wireless sensor networks	It did not only save the storage overhead, but also provided perfect resilience against sensor capture attacks	This cannot resist anonymity, traceability, and forward secrecy attacks
Mall et al. [19]	2022	This approach is a survey on PUF- based authentication and key agreement protocols for IoT, WSN, and smart grids	 (i) This survey paper can be utilized to understand the technologies such as IoT, WSN, and smart grids and the way to address the AKA in these technologies (ii) Systematically and taxonomically examine and discuss with pros and cons of AKA applications to the fast-growing areas of IoT, WSNs, and smart grids based on a meticulous survey of existing literature 	This study fails to address the security pitfalls which can integrate all these technologies
Liu et al. [20]	2021	Key distribution for dynamic sensor networks	Compared with traditional key predistribution schemes, the proposal reduces the storage overhead and the key exposure risks and thereby improves the resilience against node capture attacks	This study cannot be applied to the current technologies such as IoT and cloud computing
Mukhopadhyay [21]	2016	PUFs as promising tools for security in Internet of Things. This article discusses about security violation in the authentication of a commercial IoT	-	This study fails to address the security features and how they can be applied for the AKA protocols
Wang et al. [22]	2021	Blockchain and lightweight authentication protocol for wireless medical sensor networks. Applies "fuzzy extractor for biometric verification"	Incorporated for blockchain and wireless medical sensor networks	(i) Desynchronization attacks(ii) Excess communication cost

TABLE 2: Summary of cryptographic techniques applied using PUF authentication mechanisms.

Scheme	Year	Cryptographic techniques and environment	Advantages	Drawbacks/limitations
Lee and Chen [23]	2021	Lightweight fog computing-based authentication protocols using physically unclonable functions for Internet of medical Things	 (i) The proposed protocols use lightweight cryptographic operations, including a one-way cryptographic hash function, the barrel shifter physically unclonable function (BS-PUF) (ii) This study ensures the security of the sensors and fog nodes and to avoid a computational burden on devices 	This study is restricted to fog environment
Hassija et al. [24]	2021	A survey on supply chain security: application areas, security threats, and solution architectures	 (i) This article discusses the supply chain's security critical application areas and presents a detailed survey of the security issues in the existing supply chain architecture (ii) Various emerging technologies, such as blockchain, machine learning (ML), and physically unclonable functions (PUFs) as solutions to the vulnerabilities in the existing infrastructure of the supply chain 	This study is a survey work and fails to address the security features and how they can be applied for the AKA protocols

TABLE 2: Continued.

messages can utilize the elliptic curve cryptosystem to reduce the communication bandwidth. The key size comparison between ECC and RSA is given in Table 3.

3.1. Background of ECC. "Let \mathscr{C} denotes an elliptic curve over the prime finite field F_q , where q be the large prime number. An equation of elliptic curve over F_q is given by $v^2 = u^3 + \alpha u + \beta \mod q$, where $\alpha, \beta \in F_q$. The elliptic curve is said to be nonsingular if $4\alpha^3 + 27\beta^2 \mod q \neq 0$. The additive elliptic curve group G is defined as $G = \{(u, v): u, v \in F_q(u, v) \in \mathscr{C}\} \bigcup \{\Phi\}$, where the point Φ is known as asymptotic point which work as the identity element or zero element in G."

Some operations on the group G are as follows [2, 7]:

- (1) Let $\lor = (u, v) \in G$, then define $-\lor = (u, -v)$ and $\lor + (-\lor) = \Phi$.
- (2) If $\bigvee = (u_1, v_1)$ and $\bigvee = (u_2, v_2) \in G$, then $\bigvee_1 + \bigvee_2^1 = (u_3, v_3)$, where $u_3 = \rho^2 - u_1 - u_2$ $modqv_3 = \rho(u_1 - u_2) - v_1 modq$ and $\int (v_2 - v_1)/(u_2 - u_1) modq$, if $\bigvee_1 \neq \bigvee_2$,

$$\rho = \begin{cases} (3u_1^2 + \alpha)/2v_1 \mod q, & \text{if } v = v_2 \end{cases}$$

- (3) Let ∨ = (u, v) ∈ G, then scalar multiplication in G is defined as: η.∨ = ∨ + ∨ + ∨ + ··· + ∨ (η − times).
- (4) If *g* is the generator of *G* with order η , then $\eta \cdot g = \Phi$.
 - (a) "Elliptic curve discrete logarithm problem (ECDLP)": Finding μ ∈ Z^{*}_q such that ∨ = μ. ∨, for a given ∨, ∨ ∈ G is difficult.

(b) "Elliptic curve computational Diffie-Hellman problem (ECCDHP)": If g is the generator of G and α.g, β.g are supplied (g, α.g, β.g), then computing α.β.g in G is difficult.

3.2. Physically Unclonable Function. The PUF hardware primitive accepts a challenge C and generates the matching response *R* from the physical properties of its integrated chip (*IC*) and *C*. A PUF may easily be thought of as a one-way function R = PUF(C) since both the accepted challenge *C* and the produced answer *R* are bit strings [14].

In essence, PUF security is based on the fact that, even if various ICs use the same production processes, each *IC* will be somewhat different owing to manufacturing variances. The following are the characteristics of PUF [15]:

- (i) Uniqueness: A PUF cannot be duplicated;
- (ii) Unidirectionality: In the real manufacturing circuit, the variances between input and output function mapping are both fixed and unpredictable. It is the hardware counterpart of the one-way function in this regard;
- (iii) Invulnerability: Any effort to tamper with the device containing the PUF will cause the PUF to modify its behaviour and, as a result, it will be destroyed [14];

3.3. Network Model. Figure 1 represents the architecture which we applied for the design of communication among the participants. The RFID tag communicates with the

S. No	ECC key size (bits)	RSA key size (bits)	Key size ratio
1	163	1024	1:6
2	256	3072	1:12
3	384	7680	1:20
4	512	15360	1:30

TABLE 3: Key size comparison between ECC and RSA.

roadside RFID reader and thereby the communication passes through the vehicular cloud server. In order to communicate efficiently, the communication parties have to undergo the authentication and key agreement phase to establish a session key. More details regarding how the participants actually take part in the authentication and key agreement and communication process is discussed in the next section.

3.4. Threat Model. The "CK-adversary model" is widely regarded as the "current de facto standard model in modeling key-exchange protocols." Using the "CK-adversary model," the adversary A can "deliver messages (as in the DY model)," and in addition, A can also "compromise other information, such as session state, private keys, and session keys." "Since the sessions as procedures run inside a party, the internal state of a session is well-defined. An important point here is that what information is included in the local state of a session. For instance, the information revealed in this way may be the exponent used by a party. Typically, the revealed information will include all the local state of the session and its subroutines, except for the local state of the subroutines that directly access the long-term secret information." Therefore, it is important that "the leakage of some forms of secret information, such as session ephemeral (short-term) secrets or session key, should have the least possible effect on the security of other secret credentials of the communicating entities in an authenticated key-exchange protocol." We demonstrate that the proposed technique is secure against well-known attacks and offers session key security and strong credentials' privacy under the CK-adversary model through a comprehensive formal security analysis.

3.5. Security Requirements for an IoT-Based RFID Communication System. To the best of our knowledge and based on the available literature, many authentication algorithms for RFID communication systems have been proposed in recent years. The best ways for making RFID systems appropriate for a wide variety of applications are authentication and key agreement. Several forms of security threats might arise during the transfer of messages between RFID tags and readers.

Any authentication mechanism attempting to secure a viable RFID-based system should meet the following security requirements: Impersonation attack: By repeating a message recorded from the channels, an attacker might try to imitate genuine protocol participants (such as the cloud

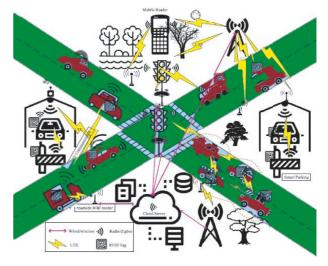


FIGURE 1: Communication architecture (source: this architecture was adopted from [2, 7]).

database server, RFID reader, or RFID tag). At all costs, any impersonation should be avoided.

Replay attack: In this attack, an outsider tries to deceive other certified participants by restating intercepted data. This attack is aimed at a user whose data have been intercepted by an untrustworthy third party. Mutual authentication: The authentication procedure takes place between the RFID tag and the back-end database server. Messages are exchanged across an unprotected communication route between the tag, reader, and server. This is the most crucial feature of any authentication system. Mutual authentication must also be accomplished with all three RFID system players present.

Tag anonymity: This is the most critical and required security criterion to reduce forgeries and assure security. Furthermore, the RFID authentication method retains its anonymity if an opponent is unable to trace an RFID tag during message transmission over a public channel. There are two types of anonymity, namely strong anonymity and weak anonymity. Furthermore, in order to protect their security and privacy, participants in IoT communication do not reveal their true identities.

Man-in-the-middle attack: In this attack, an adversary listens to the transmitted data before attempting to remove or change the data supplied to recipients.

Insider attack: Any insider can play the role of adversary in the RFID communication system. Desynchronization attack: If a protocol's authentication is reliant on shared values, an adversary may cause desynchronization difficulties. If the shared data are updated by the server but the tag is not, the server might be unable to validate the tag in the future. Attempts to desynchronize should be avoided at all costs.

Untraceability: Untraceability in the RFID communication system means that no one can track the participants' activity patterns or their relayed messages.

Session key agreement: A session key agreement will be made between users and their mobile devices, as well as the network control centre, following the successful deployment of the proposed protocol.

Confidentiality: The security of RFID communications between the tag and the reader is ensured by encrypting shared secrets on the public channel.

Perfect forward secrecy: This is utilized in the authentication protocol architecture to keep previously transmitted messages private, so that an adversary who obtains the entities private and public keys will be unable to deduce a past session key.

Availability: The authentication and key agreement mechanism between the RFID tag and the RFID back-end database server operates continuously in an RFID system. To accomplish the characteristic of accessibility, the shared secret information between the RFID tag and the RFID back-end database server must be updated in most authentication procedures. However, security issues such as denial-of-service (DoS) or desynchronization attacks may cause this process to be disrupted. As a result of these problems, the RFID system's efficiency may be jeopardized. Hence, this issue should be considered while creating an authentication mechanism.

4. RSEAP2 Protocol

We offer a brief explanation of RSEAP2 [2] in this section. The tag T_i and the cloud database server *S* interact through the reader R_j to establish a session key SK_{ST} in this protocol. It is divided into two parts. The tag enrollment or startup phase is the first step, in which the tag talks with *S* via a secure connection to provide the needed data. The login and authentication phase is the second phase of the protocol, and it is used to perform mutual authentication and share the session key $SK_{ST} = SK_{TS}$. This part of the communication takes place via a public network. We have made use of the notations as shown in Table 4.

In the initialization phase of RSEAP2, the server *S* chooses an elliptic curve $E(F_q)$ over F_q and a generator *g* over *G*. It also selects $x_sF_q^*$ as its secret key and its public key will be $x_s.g$. Any tag T_i which aims to register with *S* inputs its ID_{Ti} and pw_{Ti} , generates a random value $R_{Ti}F_q$, computes PWT = $h(ID_{Ti}||(pw_{Ti}\oplus R_{Ti}))$, and sends the tuple

$$\begin{split} M_{R1} &= \{ \text{PWT}, ID_{Ti}, TS_{R1} \} \text{ to S. Once } S \text{ received } M_1, \text{ verifies} \\ \text{the timestamp, that is } |TS_{R2} - TS_{R1}|^2 \leq t_{TS} x \Delta T \text{ at the first.} \\ \text{Next, it generates } sn_i F_q \text{ and sets it as the } T_i \text{ 's serial number,} \\ \text{computes} & X_{Ti} = h(sn_i \| ID_{Ti} \| x_S), \qquad A_{Ti} = h(\text{PWT} \| (X_{Ti} \oplus ID_{Ti})), B_{Ti} = X_{Ti} \oplus \text{PWT}, \text{ and stores } sn_i \text{ corresponding} \\ \text{to } ID_{Ti}. \quad \text{It then sends tuple} \quad M_{R2} = \{A_{Ti}, B_{Ti}, sn_i, g, x_s.g, G, h(.)\} \\ \text{ to } T_i. \quad \text{The tag } T_i \text{ stores} \\ \{A_{Ti}, B_{Ti}, sn_i, g, x_s.g, G, h(.)\}. \end{split}$$

The description of the protocol is as follows:

L1. T_i uses it credentials $(ID_{Ti}, pw_{Ti}, R_{Ti})$, computes $PWT = h(ID_{Ti} || (pw_{Ti} \oplus R_{Ti}))$, $X_{Ti}^* = B_{Ti} \oplus PWT$, and verifies $A_{Ti}^* = h(PWT || (X_{Ti}^* \oplus ID_{Ti}))$. If verification is successful, T_i generates $\alpha \in F_q^*$, calculates $\alpha.g$ and $W_1 = h((\alpha.g) \oplus (X_{Ti}^* || ID_{Ti}) || TS_{LA1})$, and sends $M_1 = \{(ID_{Ti} || W_1) \oplus \alpha.x_s.g, \alpha.g, TS_{LA1}\}$ to the reader R_j .

L2. The reader checks the timestamp, that is, $|TS_{LA2} - TS_{LA1}|^2 \le t_{TR}\Delta T$, generates $\beta \in F_q^*$, computes $\beta.g$, and then sends $M_2 = \{M_1, TS_{LA3}, \beta.g, (h((TS_{LA1} || TS_{LA3}) \oplus (x_{Ri}.g)) || ID_{Rj}) \oplus \beta.x_s.g\}$ to S.

L3. Once S received M_2 , it verifies the timestamps, that $|TS_{LA4} - TS_{LA1}|^? \le t_{TS} x \Delta T$ and $|TS_{LA4}$ is, $|TS_{LA3}|^{?} \le t_{RS} \times \Delta T$. Next S extracts $h^* (TS_{LA1} \parallel S_{LA1} \parallel S_{LA1}$ $TS_{LA3} \oplus (x_{Ri}.g)) \| RID_i^*$ $h((TS_{LA1} || TS_{LA3} \oplus (x_{Ri}.g)) || RID_i$, retrieves $x_{Ri}.g$ from the database, and evaluates $h((TS_{LA1} || TS_{LA3} \oplus (x_{Ri} \cdot g)))$ to authenticate R_i . After the successful authentication on R_i parameters, S extracts $ID_T^* || W_1^*$, verifies $W_1^* \doteq h((\alpha.g) \oplus (X_T^* || ID_T^*) || TS_{LA1})$, retrieves the related sn_i using ID_T^* , computes $X_T^* = h(sn_i || ID_T^* || x_s)$, and verifies $W_1^* \doteq h((((\alpha.g) \oplus (X_T^* || ID_T^*)) || TS_{LA1}))$. Further generating $\gamma \in \mathscr{F}_q^*$, computing the session key SK_{ST} = h $((ID_T^* \oplus X_T) \| (\alpha.\beta.\gamma.g \oplus$ $x_s.\alpha.g)\|(sn_i\oplus(TS_{LA1}\|TS_{LA5}))), \quad W_2 = h(ID_T^*\|SK_{ST}),$ sending $M_3 = \{W_2 \oplus h\}$ $(RID_i \| \beta. \gamma. g),$ and $\gamma.g, TS_{LA5}, h(RID_i ||TS_{LA5}||\beta.\gamma.g)\}$ to R_i .

L4. R_j verifies the timestamp, that is, $|TS_{LA5} - TS_{LA3}|^2 \le t_{SR} x \Delta T$ and $h(RID_i || TS_{LA5} || \beta. \gamma. g)$ to authenticate S. Subsequently, it extracts W_2 and then sends $M_4 = \{W_2, \beta. \gamma. g, TS_{LA5}\}$ to T_i .

L5. Similarly, T_i verifies the timestamp, that is, $|TS_{LA7} - TS_{LA1}|^2 \le t_{ST} x \Delta T$ and $|TS_{LA5} - TS_{LA1}|^2 \le t_{RT} x \Delta T$, and then computes $SK_{TS} = h((ID_T \oplus X_T) \| (\alpha, \beta, \gamma, g \oplus x_s, \alpha, g) \| (sn_i \oplus (TS_{LA1} \| TS_{LA5})))$ and checks $W_2^* = h(ID_T \| SK_{TS})$. If so, it sets SK_{TS} as the session key.

5. Security Analysis of RSEAP2

5.1. Inefficient Mutual Authentication Attack. On receiving the message M_2 from the reader R_j , the cloud database server S extracts and computes to validate the user and reader. The details are as follows:

(1) The cloud server performs the computations and validates the timestamps such as

Symbol	Description
T_i, R_j, S	$i^{\rm th}$ tag, $j^{\rm th}$ reader, and cloud server
ID_{Ti}, ID_{Rj}	Unique identities of T_i and R_j
pwTi	Password of T_i
x _s	Long-term private secret key of the S
$ \oplus$	Operations of bitwise concatenation and bitwise XOR
SK_{TS}/SK_{ST}	Session key established between T_i and S
PUF	Physically unclonable function
$h(\cdot)$	Cryptographic collision-resistant one-way hash function
α_i, β_j	Random numbers
TS_{TAi}	Timestamps used at <i>i</i> th transmission
ΔT	Maximum threshold transmission delay allowed
$ \begin{array}{l} TS_{TAi} \\ \Delta T \\ i \stackrel{\sim}{=} j \end{array} $	Validation check, if expression i matches j or not
A	An adversary

$$\begin{split} |TS_{LA4} - TS_{LA1}|^? \leq t_{TS} x \Delta T \quad \text{and} \quad |TS_{LA4} - TS_{LA3}|^? \leq t_{RS} \times \Delta T. \end{split}$$

- (2) Next *S* extracts $h^* ((TS_{LA1} || TS_{LA3} \oplus (x_{Ri}.g)) || RID_i^* = h((TS_{LA1} || TS_{LA3} \oplus (x_{Ri}.g)) || RID_i, retrieves x_{Ri}.g from the database, and evaluates <math>h((TS_{LA1} || TS_{LA3} \oplus (x_{Ri}.g)))$ to authenticate R_j .
- (3) After the successful authentication on R_j parameters, S extracts $ID_T^* || W_1^*$, verifies $W_1^* \stackrel{?}{=} h((\alpha.g) \oplus (X_T^* || ID_T^*) || TS_{LA1})$, retrieves the related sn_i using ID_{2T}^* , computes $X_T^* = h(sn_i || ID_T^* || x_s)$, and verifies $W_1^* \stackrel{=}{=} h(((\alpha.g) \oplus (X_T^* || ID_T^*)) || TS_{LA1})$ the authenticity of the user.
- (4) It further generates $\gamma \in \mathcal{F}_q^*$ and computes the session key $SK_{ST} = h((ID_T^* \oplus X_T) \| (\alpha.\beta.\gamma.g \oplus x_s.\alpha.g) \| (sn_i \oplus (TS_{LA1} \| TS_{LA5}))).$

But the conflict here is that the cloud server fails to compute the proper session key to pass it on to the tag for the validation. The reason is that the cloud server could not retrieve the random values generated by the tag and reader such as $\alpha, \beta \in \mathcal{F}_q^*$, and in the session key the cloud server uses $(\alpha.\beta.\gamma.g \oplus x_s.\alpha.g)$ value without the knowledge of the random numbers. Though the cloud server performs this computation, it would be certainly a garbage value which the tag cannot validate at any given point of time. Thus, this scheme holds the inefficiency to perform mutual authentication.

5.2. Inefficient Session Key Establishment Attack. On receiving the message m_3 from the cloud server, the tag performs the mutual authentication verification. But, the verification gets fails. The details are as follows:

(1) As discussed in the above Section 5.1, we understood that the cloud server fails to compute the authentic session key. However, on receiving the message from the cloud server, T_i verifies the timestamp, that is, $|TS_{LA7} - TS_{LA1}|^2 \le t_{ST} x \Delta T$ and $|TS_{LA5} - TS_{LA1}|^2 \le t_{RT} x \Delta T$, and then computes $SK_{TS} = h((ID_T \oplus X_T) \| (\alpha.\beta.\gamma.g \oplus x_s.\alpha.g) \| (sn_i \oplus (TS_{LA1} \| TS_{LA5})))$ and checks $W_2^* \doteq h(ID_T \| SK_{TS})$. If so, it sets SK_{TS} as the session key.

(2) Now you can see that the tag T_i did not retrieve or has the potential to draw out the value (α.β.γ.g⊕x_s.α.g) but still perform the computation to validate the session key.

This validation never gets successful as it is a known fact that without the proper parameters and values the verification fails and the tag and the cloud server cannot establish the session key for the future communications. Thus, this scheme holds the inefficiency to perform session key establishment.

5.3. Denial-of-Service Attack. According to RSEAP2's scheme, the legitimate participants tries to communicate to each other and get the services as and when required, but from the security flaw as shown above in Sections 5.1 and 5.2, we understood that the scheme fails to establish the session key and mutual authentication. This shows the enough conclusive evidence that the scheme fails to provide services to the participants thought the tag and readers are the legitimate participants in the system. Hence, this scheme is prone to the denial-of-service attack.

6. Our Proposed Scheme

This section presents the proposed secure authentication protocol and the program architecture which is divided into a tag, a reader, and a cloud server for parallel processing, with each component working independently. In this architecture as shown in Figure 2, the tag initiates the communication by computing the validating message and transmits the validating message with a virtual ID to the reader. Upon receiving the message, it challenges the reader to validate the message. Thus, the reader computes the validating message and transmits the validating message with the virtual ID to the cloud server for further process. Once the message is received by the cloud server, it validates the reader message thereby the cloud server authenticates the reader and tag. After the successful authentication, it computes the session key to establish the key. Further, at the next stage, the reader receives the Ack1 and Ack2 from the cloud server as an acknowledgment. Then the check happens in the next stage, where the tag receives Ack1 from the reader and simultaneously the reader checks the received Ack2. Finally, once the check is successful, the tag establish the session key and end the process (see process flow diagram in Figure 2).

In this section, we present our proposed scheme. In the initialization phase, the server S chooses an elliptic curve $E(\mathcal{F}_q)$ over \mathcal{F}_q and a generator g over G. It also selects $x_s \in \mathcal{F}_q^*$ as its secret key and its public key will be $x_s \cdot g$. Any tag T_i which aims to register with S, inputs its ID_{Ti} , pw_{Ti} , generates challenge C_{Ti} , computes $\alpha_{Ti} = PUF(C_{Ti})$, $pa_{Ti} = \alpha_{Ti} \oplus h(ID_{Ti} \| pw_{Ti}),$ and sends the tuple $M_{R1} = \{ID_{Ti}, \alpha_{Ti}, C_{Ti}\}$ to S. Once S received M_{R1} , verifies in the records whether ID_{Ti} exists or not. If the ID_{Ti} is new, it $sn_i \in \mathcal{F}_q$, computes generates $\operatorname{pid}_{Ti} = sn_i \cdot x_s \cdot g,$ $A_{Ti} = h((\alpha_{Ti} \oplus ID_{Ti}) \| \text{pid}_{Ti}), \text{ and stores } \{ \text{pid}_{Ti}, C_{Ti}, sn_i, \alpha_{Ti} \}$ corresponding to ID_{Ti} . It then sends tuple $M_{R2} = {\text{pid}_{Ti}, A_{Ti}}$ to T_i . The tag T_i computes PWT = $h(ID_{T_i} || (pw_{T_i} \oplus \alpha_{T_i}) || pa_{T_i})$ and stores {PWT, pid_{Ti} , pa_{Ti} , A_{Ti} }. Similarly, reader R_i aims to register with S, generates challenge C_{Ri} , computes $\alpha_{Rj} = \text{PUF}(C_{Rj}, \qquad pa_{Rj} = C_{Rj} \oplus ID_{Rj}),$ and sends $M_{R3} = \{ID_{Rj}, \alpha_{Rj}, pa_{Rj}\}$ to the cloud database server S. S computes pid_{R_i} by its private key and $C_{R_i} = pa_{R_i} \oplus ID_{R_i}$, $\alpha_{Rj}^* = \text{PUF}(C_{Rj}), \qquad A_{Rj} = h((\alpha_{Rj}^* \oplus ID_{Rj}) \| \text{pid}_{Rj});$ sends $M_{R4} = \{ \operatorname{pid}_{Ri}, A_{Ri} \}; \text{ and stores } \{ \operatorname{pid}_{Ri}, ID_{Ri}, C_{Ri}, \alpha_{Ri} \} \text{ in its}$ database. Further R_i also stores {pid_{$R_i}, pa_{R_i}, A_{R_i}}. The il-</sub>$ lustration of the tag registration and reader registration is shown in Table 5 and Table 6, respectively.

6.1. Login and Authentication Phase. To access the services from S, T_i needs to establish a session key with S. The following steps are followed by T_i , R_j , and S during this phase. The illustration is shown in Table 7.

LA1: The tag logs on by (ID_{Ti}, pw_{Ti}) , computes $\alpha_{Ti}^* = pa_{Ti} \oplus h(ID_{Ti} \| pw_{Ti}),$ $PWT \stackrel{?}{=} h(ID_{Ti} || (pw_{Ti} \oplus \alpha_{Ti}^*) || pa_{Ti}), \text{ generates } \alpha \in \mathscr{F}_q^* \text{ to}$ compute $W_1 = h((\alpha.g.\alpha_{Ti}) \oplus (A_{Ti}^* || ID_{Ti}) || TS_{LA1})$, and sends $M_1 = \{(pid_{Ti} || A_{Ti} || W) \oplus \alpha. x_s. g, \alpha. g, TS_{LA1}\}$ to R_i . LA2: On receiving the request, R_i verifies TS_{LA1} ; computes $C_{Rj} = pa_{Rj} \oplus ID_{Rj}$, $\alpha_{Rj} = PUF(C_{Rj})$, and $W_2 = h(\alpha_{Rj} || A_{Rj} || TS_{LA3})$; and sends $M_2 = \{M_1, TS_{LA3}, (W_2 \| pid_{R_j})\}$ to S. LA3: On receiving the request, S verifies TS_{LA1} and TS_{LA3} ; extracts M_1 , TS_{LA3} , $(W_2 \| pid_{Rj})$; validates $W_{2} = h(\alpha_{R_{j}} \| h((\alpha_{R_{j}} \oplus ID_{R_{j}}) \| pid_{R_{j}}) \| TS_{LA3}); \text{ and extracts} (pid_{T_{i}} \| A_{T_{i}}^{*} \| W_{1}^{*}) \text{ to } \text{ verify}$ $(pid_{Ti}^* \| A_{Ti}^* \| W_1^*)$ $W_1^* = h((\alpha.g.\alpha_{Ti}) \oplus (A_{Ti}^* || ID_{Ti}) || TS_{LA1})$ and on success, generates $\beta \in \mathcal{F}_q^*,$ computes $SK_{ST} = h((ID_{Ti}^* \oplus A_{Ti}) \| (\alpha.\beta.g \| x_s.\alpha.g) \|$ $(sn_i \oplus (TS_{LA1} || TS_{LA5}))),$ $W_3 = h(\alpha.\beta.g \|SK_{ST}\|A_{Ti}\|pid_{Ti}),$ $W_4 = h(ID_{R_i} || A_{R_i} || TS_{LA5} || pid_{R_i}),$ and sends $M_3 = \{W_3, W_4, TS_{LA5}, \beta, g\}$ as a response to R_i .

LA4: After receiving the response from *S*, R_j checks TS_{LA5} , verifies $W_4 \doteq h(ID_{Rj} || A_{Rj} || TS_{LA5} || pid_{Rj})$, and sends $M_4 = \{W_3, \beta.g, TS_{LA5}\}$ to T_i .

LA5: On receiving the response from R_j , T_i verifies TS_{LA5} , computes $SK_{TS} = h((ID_{Ti} \oplus A_{Ti}) || (\alpha.\beta.g || \alpha.x_s.g) || t(s_{n_i} \oplus (TS_{LA1} || TS_{LA5})))$, and checks $W_3^* = h(\alpha.\beta.g || SK_{TS} || A_{Ti} || pid_{Ti})$. On successful verification, T_i sets SK_{TS} as the session key.

6.2. Revocation and Reissue Phase. To revoke the access of T_i , S checks for the availability of ID_{Ti} during the subsequent login attempts. The tag will be given or refused access on the basis of the check. Since all dynamic identities have a finite lifetime, it is also impossible to continuously use the same dynamic identity.

In addition, the next steps to get new credentials are crucial when a tag T_i from an approved registered user is stolen/lost.

RR1: The tag keeps the same ID_{Ti} , but chooses a password pw_{Ti}^R and generates challenge C_{Ti}^R to compute $\alpha_{Ti}^R = \text{PUF}(C_{Ti}^R)$, $pa_{Ti}^R = \alpha_{Ti}^R \oplus h(ID_{Ti} \| pw_{Ti}^R)$. Further submitting the revocation request $M_{RR1} = \{ID_{Ti}, \alpha_{Ti}^R, C_{Ti}^R\}$ to the cloud database server *S* through secure channel.

RR2: On receiving the request, *S* checks the database for the availability of $A_{Ti}^R = h((\alpha_{Ti}^R \oplus ID_{Ti}) \| pid_{Ti}^R)$ where pid_{Ti}^R is computed by private key of *S*. If A_{Ti}^R is not available, the cloud database server computes and sends $M_{RR2} = \{pid_{Ti}^R, A_{Ti}^R\}$ to T_i over the secure channel.

RR3: Finally, for each tag, the cloud server *S* issues the new credentials.

RR4: After receiving the new credentials, T_i completes the registration process as processed in the registration phase.

6.3. Tag's Password/Update Phase. A registered tag T_i can update his/her current password and follow the steps without contacting S:

PU1: The tag logs on by (ID_{Ti}, pw_{Ti}) , computes $\alpha_{Ti}^* = pa_{Ti} \oplus h(ID_{Ti} || pw_{Ti})$, and verifies $PWT = h(ID_{Ti} || (pw_{Ti} \oplus \alpha_{Ti}^*) || pa_{Ti})$. Upon unsuccessful verification, this process gets terminated by T_i . Otherwise, T_i uses new password.

PU2: T_i picks pw_{Ti}^{new} ; computes $\alpha_{Ti} = \text{PUF}(C_{Ti})$, $pa_{Ti}^{\text{new}} = \alpha_{Ti} \oplus h(ID_{Ti} || pw_{Ti}^{\text{new}})$, and $\text{PWT}^{\text{new}} = h(ID_{Ti} || (pw_{Ti}^{\text{new}} \oplus \alpha_{Ti}) || pa_{Ti}^{\text{new}})$; and stores {PWT}^{\text{new}}, $pid_{Ti}, pa_{Ti}^{\text{new}}, A_{Ti}$ } to complete the process.

7. Formal Security Analysis

Formal security examination strategies are usually used to inspect and evaluate diverse check plans. According to literature [25], various security assessment systems can be used

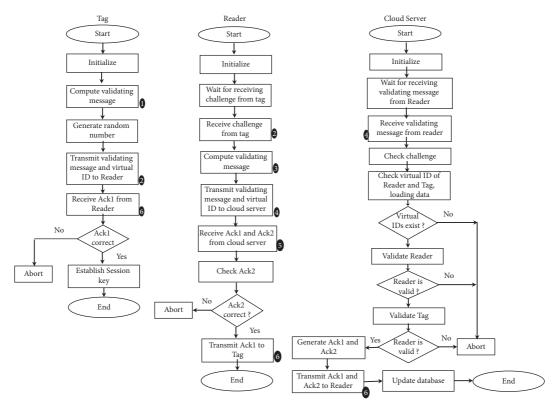


FIGURE 2: Communication flowchart.



$TagT_i$	Cloud database server S
Inputs (ID_{Ti}, pw_{Ti}) Generates challenge C_{Ti} Computes $\alpha_{Ti} = PUF(C_{Ti})$	Verifies ID_{Ti}
$pa_{Ti} = \alpha_{Ti} \oplus h(ID_{Ti} \ pw_{Ti})$	Computes pid_{Ti} by private key of S
$\Rightarrow \frac{M_{R1} = \{ID_{Ti}, \alpha_{Ti}, C_{Ti}\}}{\text{SecureChannel}}$	$A_{Ti} = h((\alpha_{Ti} \oplus ID_{Ti}) \ \text{pid}_{Ti}) \\ \leftarrow {}^{M_{R2} = \{ \text{pid}_{Ti}, A_{Ti} \}}_{\text{SecureChannel}}$
$PWT = h(ID_{Ti} (pw_{Ti} \oplus \alpha_{Ti}) pa_{Ti}), \text{ deletes } (ID_{Ti}, C_{Ti}, \alpha_{Ti}) \text{ and stores } \{PWT, pid_{Ti}, pa_{Ti}, A_{Ti}\}$	Stores $\{\operatorname{pid}_{Ti}, ID_{Ti}, C_{Ti}, sn_i, \alpha_{Ti}\}$
TABLE 6: Reader registration phases of our scheme.	

Reader R _j	Cloud database server S
Generates challenge C_{R_i}	
Computes $\alpha_{R_i} = \text{PUF}(\dot{C}_{R_i})$	
$pa_{Ri} = C_{Ri} \oplus ID_{Ri}$	Computes pid_{Rj} by private key of S
	$C_{Rj} = pa_{Rj} \oplus ID_{Rj}$
	$\alpha_{Rj}^* = \text{PUF}(C_{Rj})$
$\Rightarrow \frac{M_{R3} = \{ID_{Rj}, \alpha_{Rj}, pa_{Rj}\}}{\text{Secure Channel}}$	$A_{Rj} = h((\alpha_{Rj}^* \oplus ID_{Rj}) \ \operatorname{pid}_{Rj})$
	$ \overset{M_{R4}=\{\mathrm{pid}_{R},A_{Rj}\}}{\in}_{\mathrm{SecureChannel}}$
	SecureChannel
Deletes $(ID_{Rj}, C_{Rj}, \alpha_{Rj})$ Stores $\{ pid_{Rj}, pa_{Rj}, A_{Rj} \}$	Stores $\left\{ pid_{Rj}, ID_{Rj}, C_{Rj}, \alpha_{Rj} \right\}$
Stores $\{\operatorname{pid}_{R_j}, pa_{R_j}, A_{R_j}\}$	

Security and Communication Networks

TagT _i	Reader R _j	Cloud database server S
Logs on by (ID_{T_i}, pw_{T_i}) Computes $\alpha_{T_i}^* = pa_{T_i} \oplus h(ID_{T_i} \ pw_{T_i})$ Verifies PWT= $h(ID_{T_i} \ (pw_{T_i} \oplus \alpha_{T_i}^*) \ pa_{T_i})$ Generates $\alpha \in \mathscr{F}_q^*$ Computes $W_1 = h((\alpha.g.\alpha_{T_i}) \oplus (A_{T_i}^* \ ID_{T_i}) \ TS_{LA1})$		
$\longrightarrow^{M_1} = (pid_{Ti}A_{Ti})W_1 \oplus a.x_s.g, a.g, TS_{LA1}$	Verifies TS_{LA1} , compute $C_{Rj} = pa_{Rj} \oplus ID_{Rj}$ Computes $\alpha_{Rj} = PUF(C_{Rj})$	
	$W_{2} = h(\alpha_{Rj} A_{Rj} TS_{LA3})$ $\longrightarrow M_{2} = \{M_{1}, TS_{LA3}, (W_{2} pid_{Rj})\}$	Verifies TS_{LA1} and TS_{LA3} Extracts $M_1, TS_{LA3}, (W_2 \ \text{pid}_{Rj})$ Verifies $W_2 \stackrel{:}{=}$ $h(\alpha_{Rj} \ h((\alpha_{Rj} \oplus ID_{Rj}) \ \text{pid}_{Rj}) \ TS_{LA3}),$ Extracts $(\text{pid}_{Ti}^* \ A_{Ti}^* \ W_1^*)$ Verifies $W_1^* \stackrel{:}{=}$ $h((\alpha.g.\alpha_{Ti}) \oplus (A_{Ti}^* \ ID_{Ti}) \ TS_{LA1})$ Generates $\beta \in \mathcal{F}_q^*$, computes $SK_{ST} = h((ID_{Ti}^* \oplus A_{Ti}) \ (\alpha.\beta.g \ x_s.\alpha.g) \ $ $(sn_i \oplus (TS_{LA1} \ TS_{LA5}))$ $W_3 = h(\alpha.\beta.g \ SK_{ST} \ A_{Ti} \ \text{pid}_{Ti})$ $W_4 = h(ID_{Ri} \ A_{Ri} \ TS_{LA5} \ \text{pid}_{Ri})$
	Checks TS_{LA5} and	$M_3 = (W_3, W_4, TS_{LA5}, \beta.g) \qquad \qquad$
Verifies TS_{LA5} and computes $SK_{TS} = h(ID_{Ti} \oplus A_{Ti}) \ (\alpha, \beta, g\ \alpha. x_s. g)\ $ $(sn_i \oplus (TS_{LA1}) \ TS_{LA5}))$ Checks $W_3^* = h(\alpha, \beta, g\ SK_{TS}\ A_{Ti}\ \text{pid}_{Ti})$	Verifies $W_4 \stackrel{?}{=} h(ID_{Rj} A_{Rj} TS_{LA5} pid_{Rj})$ $M_4 = (W_{3,\beta}, g, TS_{LA5})$ \leftarrow	

 $(sn_i \oplus (TS_{LA1_i} \| TS_{LA5}))$ Checks $W_3^* = h(\alpha.\beta.g \| SK_{TS} \| A_{Ti} \| \text{pid}_{Ti})$ to set SK_{TS} as the session key

to evaluate authentication methods. In this article, we used ROR security theories.

7.1. ROR Model-Based Proof. Under this model, adversaries say that \mathcal{A} has access to a set of executing entity queries including CorruptTi (T_i) , Test (P^t) , Execute (T_i, S_j) , and Reveal (P^t) , which perform simulation to check the real attack. The query descriptions of such queries are given in Table 8. The ROR model components are as follows:

- (i) Participants: The associated participants with the proposed scheme are the tag T_i, reader R_j, or a cloud server S_j. The instances t₁ and t_s of T_i and S_j are marked as P^{t₁}_{T_i} and P^{t₂}_{S_i} which are known as oracles.
- (ii) Accepted state: If the peer points achieve an accepted status when the final communication has been authenticated, the instance "P^t" comes under "accepted state." For the ongoing session, sid is a P^t session ID created in a sequence by PPt after the sent and received messages were rearranged.
- (iii) Partnering: The following things must be accomplished to be partnered between P^{t_1} and P^{t_2} :
 - (1) They are in "accepted states."
 - (2) They possess the same sid. Further also "authenticate mutually with each other."
 - (3) They are also "mutual partners of each other."

(iv) Freshness: $P_{T_i}^{t_1}$ or $P_{S_j}^{t_2}$ is fresh when the constructed session key between T_i and S_j is not leaked to \mathscr{A} using the Reveal (P^t) query listed in Table 8.

The proposed scheme undergoes "semantic security" as defined in Definition 1.

Definition 1. If $\operatorname{Adv}_{\mathscr{A}}^{Rfid-\operatorname{PUF}}(t_p)$ is the "advantage of an adversary \mathscr{A} running in polynomial time t_p in breaching the semantic security of Rfid – PUF to extract the session key (SK_{TS}) among a tag T_i and a cloud server S_j ," $\operatorname{Adv}_{\mathscr{A}}^{Rfid-\operatorname{PUF}}(t_p) = |2\operatorname{Pr}[ct = c] - 1|$, where c are the correct bits and c' indicate the guessed bits.

Furthermore, Definition 2 is about "collision-resistant one-way hash function" and Definition 3 is about "elliptic curve decisional Diffie-Hellman problem (ECDDHP)," for briefing R fid – PUF.

Definition 2. A "deterministic function," say h: $\{0,1\}^* \longrightarrow \{0,1\}^{l_b}$, is a "one-way collision-resistant hash function" if it produces fixed length of l_b bits output string $h(m) \in \{0, 1\}^{l_b}$ as "hash value or message digest" upon an arbitrary length input string $m \in \{0, 1\}^*$. Let an adversary \mathcal{A} want to find a hash collision. Then, the "advantage" of $\mathcal A$ in attacking "hash collision" is provided bv $\operatorname{Adv}_{\operatorname{A}}^{\operatorname{Hash}}(t_h) = \Pr[(m_1, m_2) \leftarrow_r \mathscr{A} \colon m_1 \neq m_2, h(m_1) = h(m_2)].$ Pr(X) here shows the chance that the pair will be randomly picked by \mathscr{A} in the case of "random event X" and

TABLE 8: Various queries with their descriptions.

Query	Significance
CorruptTi (T _i)	\mathscr{A} can extract the stored credentials by compromised tag T_i 's memory
Execute(T_i , S_j)	This supports \mathscr{A} in intercepting communications between T_i and S_i
Reveal (P^t)	This allows \mathscr{A} to obtain the SK_{ST} (= SK_{TS}) session key from P ^t and its partner
Test (\mathbf{P}^t)	It allows \mathscr{A} to request P ^t for the session key SK_{TS} (= SK_{ST}) and is probably a consequence of a flickered "unbiased coin c"
1007 (1)	\mathbf{P}^t output

 $(m1,m2) \leftarrow_r \mathscr{A}$. The attack of (η, t) -adversary of \mathscr{A} to the resistance of collision of $h(\cdot)$ indicates that the maximum runtime of t_h to the $\operatorname{Adv}_{\mathscr{A}}^{\operatorname{Hash}}(t_h) \leq \eta$.

Definition 3. Consider an elliptic curve $E_q(u, v)$ and a point P, the ECDDHP is "for a quadruple $\langle P, uv_1.P, uv_2.P, uv_3.P \rangle$, decide whether $uv_3 = uv_1 \cdot uv_2$ or it is a uniform value," where $uv_1, uv_2, uv_3 \in Z_q^*$ (=\{1, 2, ..., q - 1\}).

To make ECDDHP intractable, the chosen prime *q* needs to be at least 160-bit number.

Theorem 1. Suppose our scheme (Rfid - PUF) runs in "polynomial time t_p " and the adversary \mathcal{A} is working to gain advantage on Rfid - PUF. If quer y_h , |Hash|, and $Adv_{\mathcal{A}}^{ECDDHP}(t_p)$ indicate the "cardinality of hash queries," "size of one-way hash function $h(\cdot)$," and " \mathcal{A} 's advantage in breaching ECDDHP in t ime t_p (see Definition III-A)," respectively, and chosen passwords follow the Zipf's law [26], then the bit-lengths of the PUF key PUF (C *) where * refers to T_i/R_j and the tag identity ID_{T_i} are l_1 and l_2 , respectively, \mathcal{A} 's advantage in compromising the semantic security of the proposed scheme Rfid - PUF is $Adv_{\mathcal{A}}^{Rfid - PUF}(t_p) \le 2Adv_{\mathcal{A}}^{ECDDHP}(t_p) + (query_h^2/|Hash|) + 2 \max\{(query_s/2^{l_1}), \gamma' \cdot query_s^{SP}\}$.

Proof. This proof is presented in the similar way as presented by authentication protocols. Here four games are played, such as G_k , (k = 0, 1, 2, 3) related to the evidence where G_0 is the starting and G_3 is the finishing game. We define $\operatorname{Succ}_{\mathscr{A}}^{G_k}$ as "an event wherein \mathscr{A} can guess the random bit *c* in the game G_k correctly" and also the "advantage of \mathscr{A} in winning the game G_k as $\operatorname{Adv}_{\mathscr{A},G_k}^{Rid-\mathrm{PUF}} = \Pr[\operatorname{Succ}_{\mathscr{A}}^{G_k}]$." The detailed study of these games is as follows:

 G_0 : G0 is the same as the real ROR model protocol. Therefore, the semantic security of Rfid – PUF is defined in Definition 1.

$$\operatorname{Adv}_{\mathscr{A}}^{Rfid-\operatorname{PUF}}(t_p) = \left| 2 \cdot \operatorname{Adv}_{\mathscr{A},G_0}^{Rfid-\operatorname{PUF}} - 1 \right|, \qquad (1)$$

 G_1 : In this game, we model for the "eavesdropping attack" in which \mathscr{A} can intercept all the communicated messages $M_1 = \{(pid_{Ti} || A_{Ti} || W_1) \oplus \alpha. x_s. g, \alpha. g, TS_{LA1}\}, M_2 = \{M_1, TS_{LA3}, (W_2 || pid_{Rj})\}, M_3 = \{W_3, W_4, TS_{LA5}, \beta. g\}, and <math>M_4 = \{W_3, \beta. g, TS_{LA5}\}$ while executing "authentication and key agreement phase" in Section A using *Execute* query as discussed in Table 8. To confirm whether the "calculated session key SK_{TS} between T_i and S is real or a random number," \mathscr{A} can execute both *Reveal* and *Test* queries. The established

session key is $SK_{ST} = h((ID_{Ti}^* \oplus A_{Ti}) || (\alpha, \beta, g || x_s, \alpha, g) || t(sn_i \oplus (TS_{LA1} || TS_{LA5}))) = SK_{TS}$. It is worth noting that the key to session security is dependent on both α and β "temporary secrets" and T'_i and S' for long-term secretions that cannot be disregarded by eavesdrops of the messages M_1, M_2, M_3 , and M_4 . Therefore, this "eavesdropping attack" does not give any advantage/increase of winning probability of \mathcal{A} in G_1 . This shows G_0 and G_1 games become "indistinguishable," and thus obtains the following result:

$$\mathrm{Adv}_{\mathcal{A},G_{1}}^{Rfid-\mathrm{PUF}} = \mathrm{Adv}_{\mathcal{A},G_{0}}^{Rfid-\mathrm{PUF}}.$$
 (2)

 G_2 : In this game, the hash searches are simulated. Both A_{Ti} and TS_{LA1} are altered in the M_1 message. Similarly, M_2 , M_3 , and M_4 are also equally unexpected, as they include random timestamps and random numbers, such as A_{Rj} , α_{Rj} , TS_{LA3} , pid_{Ti}^* , sn_i , and TS_{LA5} are equally unforeseeable. So, no collision occurs when \mathscr{A} does hash queries. Since both G_1 and G_2 are "indistinguishable" except for the inclusion of the G_2 simulations, we obtain birthday paradox outcomes as

$$\left| \operatorname{Adv}_{\mathcal{A},G_{2}}^{Rfid-\operatorname{PUF}} - \operatorname{Adv}_{\mathcal{A},G_{1}}^{Rfid-\operatorname{PUF}} \right| \leq \frac{\operatorname{query}_{h}^{2}}{2|\operatorname{Hash}|}.$$
 (3)

 G_3 : The CorruptTi (T_i) query was implemented in this final game. Therefore, the opponent \mathscr{A} is extracted depending on the performance of the query for the credentials A_{Ti} , pid_{Ti} , α_{Ti} , α_{Rj} , A_{Rj} , pid_{Rj} from a compromised tag T_i . The \mathscr{A} probability to properly guess the PUF (C *) physically unclonable function secret key of l_1 bit-length and ID_{Ti} user identity of l_2 bit-length are query_s/2^{l₁} and query_s/2^{l₂}, respectively. The advantage of \mathscr{A} is more than 0.5, if query_s = 10⁷ or 10⁸, since the passwords of the users selected tend to obey the law of Zipf's, by using assaults via trawling. If \mathscr{A} can exploit user's personal data for a targeted assault, then query_s $\leq 10^6$ gives him an edge over 0.5.

Furthermore, \mathscr{A} will have all the intercepted messages M_1 , M_2 , M_3 , and M_4 . To derive the session key $SK_{ST} = h((ID_{Ti}^* \oplus A_{Ti}) || (\alpha, \beta, g || x_s, \alpha, g) || t (sn_i \oplus (TS_{LA1} || TS_{LA5}))) = SK_{TS}$ shared between T_i and S, \mathscr{A} needs to calculate $h(\alpha_{Rj} \oplus ID_{Rj})$, $(A_{Ti}^* || ID_{Ti})$ which in a polynomially restricted time t_p is computationally costly owing to the intractability of ECDDHP. Since G_2 and G_3 games are "indistinguishable," the following is excepted to include the question and ECDDHP of CorruptTi (T_i)

$$\begin{aligned} \left| \operatorname{Adv}_{\mathcal{A},G_{3}}^{Rfid-\operatorname{PUF}} - \operatorname{Adv}_{\mathcal{A},G_{2}}^{Rfid-\operatorname{PUF}} \right| &\leq \operatorname{Adv}_{\mathcal{A}}^{\operatorname{ECDDHP}}(t_{p}) \\ &+ \max\left\{ \frac{\operatorname{query}_{s}}{2^{l_{1}}}, \frac{\operatorname{query}_{s}}{2^{l_{2}}}, \beta' \cdot \operatorname{query}_{s}^{s\beta} \right\}. \end{aligned}$$

$$\tag{4}$$

Now, all the relevant queries related to the above games are executed, and then the Reveal query is executed along with Test query to guess the random bit *c*. Thus, we get

$$\operatorname{Adv}_{\mathscr{A},G_3}^{Rfid-\operatorname{PUF}} = \frac{1}{2}.$$
(5)

Combining equations (1), (2), and (5) derives:

$$\frac{1}{2} \cdot \operatorname{Adv}_{\mathscr{A}}^{Rfid-\operatorname{PUF}}(t_{p}) = \left|\operatorname{Adv}_{\mathscr{A},G_{0}}^{Rfid-\operatorname{PUF}} - \frac{1}{2}\right| \\
= \left|\operatorname{Adv}_{\mathscr{A},G_{1}}^{Rfid-\operatorname{PUF}} - \operatorname{Adv}_{\mathscr{A},G_{3}}^{Rfid-\operatorname{PUF}}\right| \\
\leq \left|\operatorname{Adv}_{\mathscr{A},G_{1}}^{Rfid-\operatorname{PUF}} - \operatorname{Adv}_{\mathscr{A},G_{2}}^{Rfid-\operatorname{PUF}}\right| \\
+ \left|\operatorname{Adv}_{\mathscr{A},G_{2}}^{Rfid-\operatorname{PUF}} - \operatorname{Adv}_{\mathscr{A},G_{3}}^{Rfid-\operatorname{PUF}}\right|.$$
(6)

Next, combining equations (3), (4), and (6) provide the following result:

$$\frac{1}{2} \cdot \operatorname{Adv}_{\mathscr{A}}^{Rfid-PUF}(t_p) \leq \frac{\operatorname{query}_h^2}{2|\operatorname{Hash}|} + \operatorname{Adv}_{\mathscr{A}}^{\operatorname{ECDDHP}}(t_p) + \max\left\{\frac{\operatorname{query}_s}{2^{l_1}}, \frac{\operatorname{query}_s}{2^{l_2}}, \beta' \cdot \operatorname{query}_s^{s\beta}\right\}.$$
(7)

Finally, the equation (7) is multiplied by 2 on both sides to get

$$\operatorname{Adv}_{\mathscr{A}}^{Rfid-PUF}(t_p) \leq 2\operatorname{Adv}_{\mathscr{A}}^{\text{ECDDHP}}(t_p) + \frac{\operatorname{query}_{h}}{|\operatorname{Hash}|} + 2\max\left\{\frac{\operatorname{query}_{s}}{2^{l_1}}, \frac{\operatorname{query}_{s}}{2^{l_2}}, \beta' \cdot \operatorname{query}_{s}^{s\beta}\right\}.$$
(8)

7.2. Informal Security Analysis

Proposition 1. Location privacy (non-traceability)

Proof. The tag Ti simply transmits the message $M_1 = \{(pid_{Ti} || A_{Ti} || W_1) \oplus \alpha. x_s. g, \alpha. g, TS_{LA1}\},$ with

 $W_1 = h((\alpha.g) \oplus (A_{Ti}^* || ID_{Ti}) || TS_{LA1})$. Only $(pid_{Ti} || A_{Ti} || W_1)$ of this message can be utilized to identify the tag. On each session, the variables alpha and TS_{LA1} masked and randomized the token described above. The attacker has no control over any of these values. If a collision happens on the specified value by T_i in the worst-case scenario, the adversary could detect it by monitoring the alpha. *g* fraction of M_1 , and then T_i could be monitored. However, the adversary's advantage in finding a collision after N protocol sessions is $O(N^2/|F_q^*|)$, which is modest enough in practice. Furthermore, M_1 makes no mention of R_j or S.

The reader R_j delivers $M_2 = \{M_1, TS_{LA3}, (W_2 \| pid_{Rj})\}$ to *S*, where $(W_2 \| pid_{Rj})$ may be used to monitor the reader and determine whether the W_2 fraction has a collision. Similarly, after *N* protocol executions, the adversary has an advantage of $O(N^2/|F_q^*|)$ in detecting a collision. As a result, the opponent's chances of success are slim.

 $M_3 = \{W_3, W_4, TS_{LA5}, \beta. g\} \text{ is sent by the server } S, \text{ where } W_3 = h(\alpha.\beta.g|||SK_{ST}||A_{Ti}||pid_{Ti}),$

 $W_4 = h(ID_{Rj} || A_{Rj} || TS_{LA5} || pid_{Rj})$. The reader R_j and the server *S*, on the other hand, in each of the W_3 and W_4 tokens are randomized in each session. As a result, an adversary is unable to retrieve data that could aid in the breach of the protocol's location privacy.

Finally, R_j sends $M_4 = \{W_3, \beta.g, TS_{LA5}\}$ to T_i . The adversary's only target in this communication could be W_3 . This token is a function of $SK_{TS} = h((ID_{Ti} \oplus A_{Ti}) || (\alpha.\beta.g || x_s.\alpha.g) || t (sn_i \oplus (TS_{LA1} || TS_{LA5})))$, which is randomized by T_i , R_i , and S on each session.

Overall, the location privacy of all of our entities (i.e., T_i, R_i , and S) is guaranteed by our protocol.

Proposition 2. Mutual authentication and session key agreement

Proof. It is obvious that the pairs (S, T_i) and (S, R_j) are mutually authenticated if a legitimate tag T_i connects with an honest server *S* through a valid reader R_j and within acceptable time thresholds. However, we do not require mutual authentication between the reader R_j and the tag T_i in this protocol. In more detail, *S* is the source of trust for T_i , while R_j is only a gateway to *S*. The following is a list of the session key's correctness and mutual agreement:

Correction Proof:

$$W_{3} = h\left(\beta.\left(\alpha.g\right)\|SK_{ST}\|A_{Ti}\|pid_{Ti}\right)$$

$$= h\left(\beta.\left(\alpha.g\right)\|\left(h\left(ID_{Ti}^{*}\oplus A_{Ti}\right)\|\left(\beta.\left(\alpha.g\right)\|x_{s}.\left(\alpha.g\right)\right)\|\left(sn_{i}\oplus\left(TS_{LA1}\|TS_{LA5}\right)\right)\right)\|A_{Ti}\|pid_{Ti}\right)$$

$$= h\left(\alpha.\beta.g\|\left(h\left(\left(ID_{Ti}^{*}\oplus A_{Ti}\right)\|\left(\alpha.\beta.g\|x_{s}.\alpha.g\right)\|\left(sn_{i}\oplus\left(TS_{LA1}\|TS_{LA5}\right)\right)\right)\right)\|A_{Ti}\|pid_{Ti}\right)$$

$$= h\left(\alpha.\beta.g\|\left(h\left(\left(ID_{Ti}\oplus A_{Ti}\right)\|\left(\alpha.\beta.g\|\alpha.x_{s}.g\right)\|\left(sn_{i}\oplus\left(TS_{LA1}\|TS_{LA5}\right)\right)\right)\right)\|A_{Ti}\|pid_{Ti}\right)$$

$$= h\left(\alpha.\beta.g\|SK_{TS}\|A_{Ti}\|pid_{Ti}\right) = W_{3}^{*}.$$
(9)

Because the tag and the server have mutual authentication, S has already authenticated R_i , and T_i may trust the reader R_i . As a result, our technique ensures mutual authentication and establishes suitable session key agreement.

Proposition 3. *Physical security*

Proof. . Any alteration or damage to the device with built-in PUF will cause PUF to respond differently or the device to become unavailable, according to PUF's characteristics. It is impossible to collect any relevant information in an accessible environment since car sensors do not preserve any information. Physical attacks, aside from rendering the hardware components in the proposed protocol ineffective, are unable to extract any relevant information. As a result, the suggested protocol can ensure the system's physical security. \square

Proposition 4. Achieving forward secrecy

Proof. In our proposed scheme, the session key is computed $SK_{TS} =$ $h((ID_{Ti} \oplus A_{Ti}) || (\alpha.\beta.g || x_s.\alpha.g) || t (sn_i \oplus (TS_{LA1} || TS_{LA5}))).$ This session key is established between the tag T_i and the server S. If \mathscr{A} wishes to compromise the session key, \mathscr{A} requires the knowledge of the session-specific random values $\{\alpha, \beta\}$, fixed value α_{Ti} , and the identities of the participants involved in the session key establishment. Now, even if pw_{Ti} , pa_{Ti} are compromised by \mathscr{A} , due to the lack of knowledge of C_{Ti} or random values $\{\alpha, \beta\}$ and fixed value α_{T_i} , attacker fails to compute W_1 . Thus, \mathscr{A} does not gain any advantage even if he compromises pw_{Ti} , pa_{Ti} . Therefore, \mathscr{A} cannot compute the previous/current/future session keys. \Box

Proposition 5. Message authentication

Proof. In this protocol, the server authenticates M_1 and M_2 . The reader R_i authenticates S, M_3 partially and the tag T_i totally. The use of random integers and the one-way hash function ensure the integrity of all messages. Any alteration to the conveyed message causes the receiver to reject the message.

For instance, consider $M_1 = \{(pid_{Ti} || A_{Ti} || W_1) \oplus \alpha. x_s.$ $g, \alpha.g, TS_{LA1}$ } message, where $W_1 = h((\alpha.g) \oplus (A_{Ti}^* || ID_{Ti}) ||$ TS_{LA1}), which should be authenticated by S. $TS_{LA4} - TS_{LA1}^? \leq \Delta T$ is checked by the server S first. As a result, if the adversary replicates the message, S will reject it. Then, *S* extracts $(pid_{Ti}^* || A_{Ti}^* || W_1^*)$, retrieves the related sn_i value using ID_{Ti} and α_{Ti} , and computes and verifies $W_1^* \stackrel{!}{=} h((\alpha. g. \alpha_{Ti}) \oplus (A_{Ti}^* || ID_{Ti}) || TS_{LA1})$ to accept the message. It is clear that any modification in TS_{LA} , $\alpha.g$, or $(pid_{Ti}^* || A_{Ti}^* || W_1^*)$ renders the probability of $W_1^*? = W_1$ to 2^{-n} , where *n* is the hash length, for example 256 – bit for SHA - 256. The other messages in the protocol can be reasoned about in the same way. As a result, our protocol ensures message authentication between the parties involved.

Proposition 6. Replay attack

Proof. In a replay attack, the adversary attempts to use a previously traded message at a later time t'. Any message received outside of the threshold time (a preset factor of ΔT) is likely to be rejected in our protocol. Aside from that, the one-way hash function ensures the integrity of timestamps. As a result, replay attacks against our protocol are impossible. Finally, the adversary may break the tag's anonymity if he extracted xs.q from the α .xs.q and α .q pair. It is most likely the same as solving ECCDHP, which is known to be a difficult task (see Section 3.1).

Proposition 7. Impersonation attack

Tag:

Proof. Due to the integrity of TS_{LA1} , the only way to spoof the tag is to construct a valid M_1 . It is not possible, however, without guessing or computing a valid $W_1 = h((\alpha, g) \oplus$ $(A_{Ti}^* || ID_{Ti}) || TS_{LA1})$, where TS_{LA1} is the attack time's timestamp. The enemy also lacks A_{Ti} and ID_{Ti} . As a result, the adversary's chance of successfully impersonating the tag is 2^{-n} , where *n* is the hash function's bit-length. To put it another way, the repeat attack is a waste of time.

Reader:

Proof. Because the integrity of TS_{LA3} is guaranteed in our protocol, the adversary cannot replay messages to impersonate a reader. As a result, generating a legitimate $W_2 \| pid_{R_i}$ is the only way to impersonate the R_i in front of S. The opponent, on the other hand, lacks $W_2 = h(\alpha_{R_i}A_{R_i}TS_{LA3})$, W_2 , and A_{R_i} . Even if she/he obtains the values W_2 , pid_{R_j} , and A_{R_j} in some other way, she/he must extract α_{Ri} from M_2 in order to determine ID_{Ri} . It necessitates reverse engineering of the one-way hash function, which is a difficult challenge that makes the assault impracticable. As a result, impersonating R_i to S is not feasible under this protocol.

Server:

Proof. To impersonate the server S in front of R_i , the adversary would have to compute $W_3, W_4, TS_{LA5}, \beta.g$, where $W_3 = h(\alpha.\beta.g \|SK_{ST}\|A_{Ti}\|pid_{Ti})$ and $W_4 = h(ID_{R_i})$ $||A_{R_j}||TS_{LA5}||pid_{R_j}$). pid_{R_j} , ID_{R_j} , x_s . α .g would be required. Aside from $x_s.\alpha.g, \beta.\alpha.g$, which is contributed by T_i through sending $\alpha.g$, this token is randomized by $x_s.\alpha.g,\beta.\alpha.g$. Solving a ECCDHP problem, which is a difficult problem, would be required for the disclosure of α and x_s . Even if the adversary reveals the band and adapts it appropriately, the adversary still needs to know ID_{Ti} due to TS_{LA5} in $h(\alpha.\beta.g \| SK_{ST} \| A_{Ti} \| pid_{Ti})$, which is not the case. As a result, cheating R_i and successfully mimicking S gives the opponent a 2^{-n} advantage. Furthermore, impersonating S in front of R_i is a prerequisite for impersonating S in front of T_i . As a result, the attacker cannot effectively impersonate the server *S* in front of T_i using R_i . Only $M_4 = \{W_3, \beta, g, TS_{LA5}\},\$ where $W_3 = h(\alpha.\beta.g \|SK_{ST}\|A_{Ti}\|pid_{Ti})$. Unlikely as it may seem, the attacker lacks ID_{Ti} . As a result, the adversary's advantage in committing this impersonation attack is negligible (i.e., 2^{-n}).

Proposition 8. Offline password guessing attack

Proof. The rationale for security against this attack is nearly comparable to that of RSEAP2. In a nutshell, $PWT = h(ID_{Ti} || (pw_{Ti} \oplus \alpha_{Ti}) || pa_{Ti})$ calculates the tag's temporary password. Even if the adversary could estimate *PWT*, the value α_{Ti} , which is a random integer created by the tag T_i , is still required. As a result, the opponent who could not foresee α_{Ti} will be defeated by this assault.

Proposition 9. Desynchronization attack

Proof. Because there is no updating phase of shared parameters after the protocol execution concludes, our proposed technique is immune to desynchronization assaults. The attacker may only block the M_4 message if the tag T_i is used to set the session key SK_{TS}/SK_{ST} . Because T_i has not received M_4 in a timely manner, this entity may need to restart the login and authentication step in order to reestablish the session key. We wish to underline that the aforementioned situation is distinct from an impersonation assault—as previously stated, an adversary cannot impersonate a valid tag. In addition, the tag T_i must start the protocol; otherwise, the server S would reject the request.

Proposition 10. Insider attack

Proof. In the initialization phase of our scheme, T_i sends $M_{R1} = \{ID_{Ti}, \alpha_{Ti}, C_{Ti}\}$ to *S* and receives $M_{R2} = \{pid_{Ti}, A_{Ti}\}$ in return. Further computes, where PWT = $h(ID_{Ti} || (pw_{Ti} \oplus \alpha_{Ti}) || pa_{Ti})$. Likely, the chances for an insider attacker to disclose pw_{Ti} are almost null (i.e., 2^{-n}).

Proposition 11. Man-in-the-middle attack

Proof. To carry out a successful man-in-the-middle attack, an adversary must be able to impersonate a protocol entity or modify a message without being discovered. Nonetheless, the aforementioned attack will fail in our suggested protocol for the following reasons. For starters, as we explained in Section 7, the adversary's advantage in impersonating the tag, the reader, or the server is insignificant. Second, we have shown (5) that any change to the transmitted message causes the receiver to reject the received message. Finally, we demonstrated how an opponent cannot properly relay a message to deceive about his distance or replay an earlier message in Sections 6. As a result, the suggested protocol is impenetrable to a man-in-the-middle assault.

Proposition 12. Ephemeral secret leakage (ESL) attack:

Proof. As described in the Proposition 2, both T_i and S establish a common session key during the execution of the proposed scheme. The session key is computed as SK_{TS} =

 $h((ID_{Ti} \oplus A_{Ti}) || (\alpha, \beta, g || x_s, \alpha, g) || t(sn_i \oplus (TS_{LA1} || TS_{LA5}))).$ The SK-security of the proposed scheme relies on the secret credentials as discussed in the following two cases:

Case 1. Let us consider \mathscr{A} knows the ephemeral (shortterm) secret credentials α and β . It is computationally infeasible for \mathscr{A} to create the valid session key SK_{TS} without the knowledge of the long-term secrets AR_j , A_{Ti} , α_{Ri} , and x_s .

Case 2. We assume that the long-term secrets ARj, A_{Ti} , α_{Rj} , and x_s some or all of them are revealed to \mathscr{A} , and the attacker \mathscr{A} 's task to generate SK_{TS} without the ephemeral secret credentials α and β this again turns out to be computationally infeasible task.

This shows that \mathscr{A} can generate a valid session key SK_{TS} only if both the ephemeral and long-term secret credentials are revealed. Furthermore, if a particular session is compromised, the session key established in previous/future sessions are completely different to the compromised session key due to the application of both long-term secrets and newly generated random nonces, which are secret and not revealed to \mathcal{A} . Therefore, both forward as well as backward secrecy along with the SK-security are preserved in the proposed scheme. Moreover, in the proposed scheme, with the help of the session hijacking attack, a session key is leaked in a particular session; it has no affect to compromise the security of other previous as well as future sessions. By summing up all these cases, the proposed scheme is secure against the ESL attack.

8. Observations and Performance Analysis

We use the implementation results in [2] "(CPU: Intel(R) Core(TM)2T6570 2.1 GHz, Memory: 4G, OS: Win7 32-bit, Software: Visual C++ 2008, MIRACL C/C++ Library)" to estimate the computation time. Because SHA-2 occupies 15.8 cycles per bytes [27], it takes $T_{h}^{\text{fun}} = 0.0004 * (15.8/11.4) = 0.0005$ milliseconds to compute. To be clear, the number T_h^{fun} corresponds to a single call to the SHA-2 compression function (fun). The SHA-2 compression function has a message-block length of 512 bits. We built the new protocol in detail to reduce the amount of calls to this compression function, particularly on the tag side, which is the most limited device. Finally, the time required to calculate scalar multiplication on ECC-160, represented by T^{EMP} , is 7.3529 milliseconds, whereas the time required to calculate a chaotic map is $T^{CH} = T^{\text{EMP}}[28]$. The needed time for encryption/decryption of a symmetric scheme T^{Sym} varies depending on the employed symmetric encryption method; however, the stated time for AES is $T^{\text{Sym}} = 0.1303$ milliseconds. The details are shown in Table 9.

The hash function output, nonces, timestamps, tag/ reader identities, a symmetric encryption output block, and elliptic curve points all have bit widths of 160, 160, 32, 160, 128, and 320 bits, respectively, for the performance analysis. We compare the computational and communication expenses of RSEAP2 with our method in Table 10. Because tags are the most limited

Notation	Description (Time to compute)	Approximate computation Time (in milliseconds)
T_h^{fun}	Hash function	0.0005
T^{EMP}	ECC point multiplication	7.3529
$T^{\mathrm{Sym}_{\mathrm{Enc/Dec}}}$	Symmetric encryption/decryption	0.1303
$ \begin{array}{l} T_{QR} \approx T^{\rm EMP} \\ T^{CH} \approx T^{\rm EMP} \end{array} $	QR code	7.3529
	Chaotic map	7.3529
$T_{\rm MAC} \approx T_h^{\rm fun}$	Message authentication code	0.0005

TABLE 9: Approximate time required for various operations.

TABLE 10: Comparison of communication costs.

Scheme	Communication cost (sending mode)	Communication cost (receiving mode)	Computation (in milliseconds)	Time (ms)
Jiang et al. [3]	768	768	$9T_h^{\text{fun}} + 5T^{\text{Sys}} + 3T^{\text{EMP}}$	37.4205
Kumar et al. [7]	832	544	$9T_{h_c}^{\text{fun}} + 3T^{\text{EMP}}$	22.0632
Mishra et al. [11]	672	224	$4T_{h}^{\text{fun}} + 2T^{CH}$	14.7078
Jiang et al. [4]	1280	800	$9T_h^{\text{fun}} + T^{\text{Sys}} + 5T^{\text{EMP}}$	22.1935
Safkhani et al. [2]	672	512	$6T_h^{\text{fun}} + 3T^{\text{EMP}}$	22.0617
Our scheme	672	512	$6T_{h}^{\text{fun}} + 2T^{\text{EMP}}$	14.7088

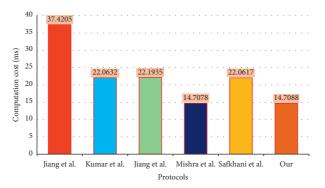


FIGURE 3: Computation cost comparison.

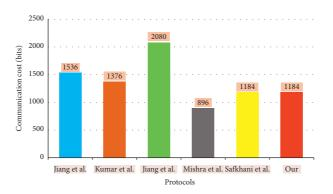


FIGURE 4: Communication cost comparison.

devices in the system, we focus our investigation on them. There are no major changes in consuming time when compared to RSEAP2, as shown in Figure 3, simply a minor improvement in our approach. Our scheme is much more efficient than RSEAP2 in terms of bits sent (and received), as shown in Figure 4. It entails a significant reduction in power consumption, which is a critical metric in such devices. Finally, in Table 11, we compare and contrast the security qualities afforded by comparable systems with our scheme (see Figure 5 for an instance). To summarize, the new protocol is more efficient and secure than the old one.

Security and Communication Networks

Security attributes	[7]	[3]	[4]	[2]	[11]	Our
Traceability preservation	×					
Suitable for cloud environments						
Password guessing attack						
Privileged-insider attack						
User anonymity preservation	×				\checkmark	
Relay attack	×	×	×		×	
Replay attack					\checkmark	
Impersonation attacks	×			×	×	
Denial-of-service attack	×			×	\checkmark	
Message authentication	×			×	×	
Mutual authentication				×		
Man-in-the-middle attack	×				×	
ESL attack						
Session key agreement				×		
Desynchronization attack						
Revocability	×	×	×	×	×	
Free password/biometric change				×	\checkmark	
Security attributes achieved	9	15	15	10	12	18

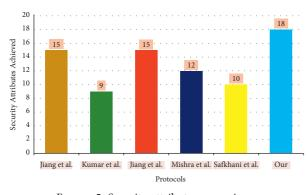


FIGURE 5: Security attribute comparison.

9. Concluding Remarks

In this article, we designed a PUF and RFID-based authentication protocol for vehicular cloud computing environment which ensure the secure communication among the participating entities such as tag, reader, and the cloud server. The uniqueness property of PUF and ECC allows significant functional advantages in ensuring and designing the secure key establishment and communication. Our proposed protocol efficiently supports for the revocation and reissue features and tag's friendly password update/change mechanism. Using the provable random oracle model, we presented the advantages of an adversary in violating the security features. Moreover, through the informal security analysis, we have shown that the proposed scheme successfully prevents all the well-known security attacks for authentication protocols. Our scheme withstands all the 18 security features and further consumes the computation cost of $6T_{L}^{\text{fun}} + 2T^{\text{EMP}} = 14.7088 \text{ ms}$ which is comparable with the other schemes. Similarly, our scheme consumes the communication cost as 672 bits during the sending mode and 512 bits during the receiving mode. Overall, the performance of our proposed scheme is comparable with the related schemes and provides more security features compared to the other related existing protocols.

Data Availability

No data collection method is applied.

Conflicts of Interest

The authors declare that they have no conflicts of interest.

Acknowledgments

This study did not receive any funding in any form.

References

- P. Bagga, A. K. Das, M. Wazid, J. J. P. C. Rodrigues, K.-K. R. Choo, and Y. Park, "On the design of mutual authentication and key agreement protocol in internet of vehicles-enabled intelligent transportation system," *IEEE Transactions on Vehicular Technology*, vol. 70, no. 2, pp. 1736–1751, 2021.
- [2] M. Safkhani, C. Camara, P. Peris-Lopez, and N. Bagheri, "Rseap2: an enhanced version of RSEAP, an RFID based authentication protocol for vehicular cloud computing," *Vehicular Communications*, vol. 28, Article ID 100311, 2021.
- [3] Q. Jiang, J. Ni, J. Ma, L. Yang, and X. Shen, "Integrated authentication and key agreement framework for vehicular cloud computing," *IEEE Network*, vol. 32, no. 3, pp. 28–35, 2018.
- [4] Q. Jiang, N. Zhang, J. Ni, J. Ma, X. Ma, and K.-K. R. Choo, "Unified biometric privacy preserving three-factor authentication and key agreement for cloud-assisted autonomous vehicles," *IEEE Transactions on Vehicular Technology*, vol. 69, no. 9, pp. 9390–9401, 2020.
- [5] A. A. Alamr, F. Kausar, J. Kim, and C. Seo, "A secure ECCbased RFID mutual authentication protocol for internet of things," *The Journal of Supercomputing*, vol. 74, no. 9, pp. 4281–4294, 2018.

- [6] N. Dinarvand and H. Barati, "An efficient and secure RFID authentication protocol using elliptic curve cryptography," *Wireless Networks*, vol. 25, no. 1, pp. 415–428, 2019.
- [7] V. Kumar, M. Ahmad, D. Mishra, S. Kumari, and M. K. Khan, "RSEAP: RFID based secure and efficient authentication protocol for vehicular cloud computing," *Vehicular Communications*, vol. 22, Article ID 100213, 2020.
- [8] M. Hosseinzadeh, O. H. Ahmed, S. H. Ahmed et al., "An enhanced authentication protocol for RFID systems," *IEEE Access*, vol. 8, 2020.
- [9] F. Zhu, "Secmap: a secure RFID mutual authentication protocol for healthcare systems," *IEEE Access*, vol. 8, p. 192, 2020.
- [10] S. Gabsi, Y. Kortli, V. Beroulle, Y. Kieffer, A. Alasiry, and B. Hamdi, "Novel ECC-based RFID mutual authentication protocol for emerging IoT applications," *IEEE Access*, vol. 9, 2021.
- [11] D. Mishra, V. Kumar, D. Dharminder, and S. Rana, "SFVCC: chaotic map-based security framework for vehicular cloud computing," *IET Intelligent Transport Systems*, vol. 14, no. 4, pp. 241–249, 2020.
- [12] U. Chatterjee, R. S. Chakraborty, and D. Mukhopadhyay, "A PUF-based secure communication protocol for IoT," ACM Transactions on Embedded Computing Systems, vol. 16, no. 3, pp. 1–25, 2017.
- [13] M. N. Aman, K. C. Chua, and B. Sikdar, "Mutual authentication in IoT systems using physical unclonable functions," *IEEE Internet of Things Journal*, vol. 4, no. 5, pp. 1327–1340, 2017.
- [14] Q. Jiang, X. Zhang, N. Zhang, Y. Tian, X. Ma, and J. Ma, "Three-factor authentication protocol using physical unclonable function for IoV," *Computer Communications*, vol. 173, pp. 45–55, 2021.
- [15] H. Xu, X. Chen, F. Zhu, and P. Li, "A novel security authentication protocol based on physical unclonable function for RFID healthcare systems," *Wireless Communications and Mobile Computing*, vol. 2021, Article ID 8844178, 14 pages, 2021.
- [16] P. Gope and B. Sikdar, "Privacy-aware authenticated key agreement scheme for secure smart grid communication," *IEEE Transactions on Smart Grid*, vol. 10, no. 4, pp. 3953– 3962, 2018.
- [17] Y.-N. Cao, Y. Wang, Y. Ding, H. Zheng, Z. Guan, and H. Wang, "A PUF-based lightweight authenticated metering data collection scheme with privacy protection in smart grid," in Proceedings of the 2021 IEEE Intl Conf on Parallel & Distributed Processing with Applications, Big Data & Cloud Computing, Sustainable Computing & Communications, Social Computing & Networking (ISPA/BDCloud/SocialCom/ SustainCom), pp. 876–883, IEEE, New York City, NY, USA, October 2021.
- [18] Z. Zhang, Y. Liu, Q. Zuo, L. Harn, S. Qiu, and Y. Cheng, "PUF-based key distribution in wireless sensor networks," *Computers, Materials & Continua*, vol. 64, no. 2, pp. 1261– 1280, 2020.
- [19] P. Mall, R. Amin, A. K. Das, M. T. Leung, and K.-K. R. Choo, "PUF-based authentication and key agreement protocols for IoT, WSNS and smart grids: a comprehensive survey," *IEEE Internet of Things Journal*, vol. 9, 2022.
- [20] Y. Liu, Y. Cui, L. Harn et al., "PUF-based mutual-authenticated key distribution for dynamic sensor networks," *Security and Communication Networks*, vol. 2021, Article ID 5532683, 13 pages, 2021.

- [21] D. Mukhopadhyay, "PUFs as promising tools for security in internet of things," *IEEE Design & Test*, vol. 33, no. 3, pp. 103–115, 2016.
- [22] W. Wang, C. Qiu, Z. Yin et al., "Blockchain and PUF-based lightweight authentication protocol for wireless medical sensor networks," *IEEE Internet of Things Journal*, vol. 9, 2021.
- [23] T.-F. Lee and W.-Y. Chen, "Lightweight fog computing-based authentication protocols using physically unclonable functions for internet of medical things," *Journal of Information Security and Applications*, vol. 59, Article ID 102817, 2021.
- [24] V. Hassija, V. Chamola, V. Gupta, S. Jain, and N. Guizani, "A survey on supply chain security: application areas, security threats, and solution architectures," *IEEE Internet of Things Journal*, vol. 8, no. 8, pp. 6222–6246, 2020.
- [25] X. Li, J. Niu, S. Kumari, F. Wu, A. K. Sangaiah, and K.-K. R. Choo, "A three-factor anonymous authentication scheme for wireless sensor networks in internet of things environments," *Journal of Network and Computer Applications*, vol. 103, pp. 194–204, 2018.
- [26] D. Wang, H. Cheng, P. Wang, X. Huang, and G. Jian, "Zipf's law in passwords," *IEEE Transactions on Information Forensics and Security*, vol. 12, no. 11, pp. 2776–2791, 2017.
- [27] W. Dai, "Crypto++ 5.6. 0 benchmarks," 2009, https://www. cryptopp.com/benchmarks.html.
- [28] J. Srinivas, A. K. Das, N. Kumar, and J. J. P. C. Rodrigues, "Tcalas: temporal credential-based anonymous lightweight authentication scheme for internet of drones environment," *IEEE Transactions on Vehicular Technology*, vol. 68, no. 7, pp. 6903–6916, 2019.